

Transducer Specialists...

+44 (0) 118 981 7339

l

info@appmeas.co.uk

https://appmeas.co.uk

DSCC Pancake Load Cell

Key Features:

- Capacities 0-5kN up to 0-1000kN
- Output: 2mV/V
- Stainless Steel Construction
- High Frequency Response
- High Accuracy <±0.05%/Rated Capacity
- Low Profile Shear Design
- Low Deflection
- Excellent Rejection of Extraneous Forces
- Simple Installation
- Shunt Calibration Facility
- 3 Year Warranty



For Tension and/or Compression and Force and Load Measurement Applications

The DSCC series of pancake load cells are designed for weighing and force measurement applications and can operate in both tension and compression. They are perfectly suited for material and component fatigue testing applications where a high accuracy, low-profile device is required and forces are applied axially. The DSCC's high frequency response makes it ideal for dynamic force and load measurement applications such as crash test walls.

The DSCC can be entirely customised to suit your specific application, with alternative threads, custom dimensions, counter-bored mounting holes, protection ratings of IP67 and IP68 submersible and higher capacities in excess of 5000kN possible.

For a pancake load cell with a rated capacity below 5kN for low-range measurements, please see our <u>DSCRC low profile load cell</u> which covers forces from 0-200N up to 0-2kN.

Options:

- Calibration/Reference Grade Versions to Meet BS EN ISO 376
- Custom Dimensions to Match Other Manufacturers Models
- Full Range of Mounting Options inc.: Load Buttons, Spherical Rod End Bearings, Mounting Bases.
- Fatigue Rated Versions.
- Higher Capacities
- Integral Cable Versions
- USB Versions (via DSC-USB)

3 Mercury House Calleva Park Aldermaston Berkshire RG7 8PN

- Vacuum/Pressurised Environments
- High/Low Temperature Versions

- Double Bridge Versions
- IP67 or IP68 Submersible Protection Rating Versions
- Counter Bored Mounting
 Holes
- Alternative Threads
- TEDS (Transducer Electronic Data Sheet)
- TEDS Allows Plug & Play with TEDS Enabled Instrumentation.
- Single or Multi-Channel
 PC-Based Monitoring & Data
 Logging System

DSCC

 Wireless Version (via T24 instrumentation)

Applications:

- Materials Testing
- Component Fatigue Testing Applications
- Dynamic Force Applications
- Crash Test Walls
- Calibration Test Rigs
- Load Measurement Applications

Issue: 19 July 2018



Transducer Specialists...

+44 (0) 118 981 7339

l

info@appmeas.co.uk

7 https://appmeas.co.uk

Rated Capacity (RC)	kN	0-5, 0-10, 0-25, 0-50, 0-100, 0-200, 0-250, 0-300, 0-500, 0-1000
Operating Modes	Tension/Compression / Tensio	n & Compression
Sensitivity (RO)	mV/V	2.0 (up to 200kN) / 2.7 nominal (250kN upwards)
Zero Balance/Offset	±%/Rated Output	<1.0
Output Symmetry (tension vs. compression	%/Rated Load	<0.25 (0.8 typical on 250kN)
Non-Linearity	±%/Rated Output	<0.05
Hysteresis	±%/Rated Output	<0.05
Repeatability	±%/Rated Output	<0.05
Temperature Effect on Zero	±%/Rated Capacity/ °C	<0.005
Temperature Effect on Sensitivity	±%/Applied Load/ °C	<0.005
Effect of Eccentricity	%/Rated Output/25mm	<0.25 typical
Effect of Side Load	%	0.25 typical
Input Resistance	Ohms	700 nominal
Output Resistance	Ohms	700 nominal
Insulation Resistance	Megohms @ 50 Vdc	>5000
Excitation Voltage	Volts AC or DC	10 recommended (2-15 acceptable)
Operating Temperature Range	°C	-20 to +80
Compensated Temperature Range	°C	0 to +70
Storage Temperature Range	°C	-20 to +80
Safe Overload	% of Rated Capacity	150
Ultimate Overload	% of Rated Capacity	>250
Maximum Safe Side Load ** (Fx or Fy)	% of Rated Capacity	40
Maximum Safe Torque/Bending Moment	(Mx, My or Mz) **	See dimensions table
Deflection @ Rated Capacity	mm (nominal) at Rated Load	0.05 (>50kN) / 0.1 (100-250kN) / 0.13 (300-1000kN)
Fundamental Resonant Frequency*		See dimensions table
IP Rating (Environmental Protection)		IP65
Weight (excluding cable)		See dimensions table
Cable Length (as standard)	metres	3
Cable Type		6-Pin Amphenol Connector + Mating Half Fitted with 4 core screened cable, PUR sheath, Ø5
Construction		Stainless Steel
Resolution		1 part in 250,000 (with appropriate instrumentation)
Fatigue Life	Fully Reversed Cycles	Standard Versions: 30-50 million typical Fatigue-Rated Versions: 500 million Versions rated to 1 billion+ on request

**Extraneous load ratings (Fx, Fy, Mx, My, Mz) are based on application of only one at any time in addition to force in the primary measurement axis (Fz). Contact our engineering department if multi extraneous loads will occur simultaneously.

Wiring Diagram:

	Wir	e	Designation								
		Red	+ve excitation								
		Blue -ve excitation									
		Green +ve signal (compression)									
		Yellow	Yellow -ve signal								
	Screen To ground - not connected to load cell body										
1	3 Mercury House Calleva Park Aldermaston Berkshire RG7 8PN DSCC										

Issue: 19 July 2018



+44 (0) 118 981 7339

(

info@appmeas.co.uk

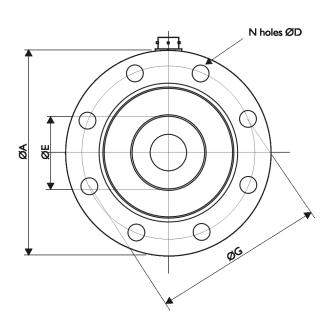
https://appmeas.co.uk

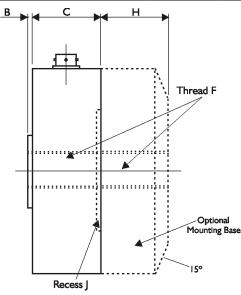
Transducer Specialists...

Dimensions (mm):

CAPACITY (kN)	ØA	В	с	ØD	ØE	Thread F	ØG	N holes	н	J	Deflection at RC (mm)	Resonant Frequency (kHz)	Extaneous Load Limit (Mx, My or Mz) (Nm)	Weight (kg no base)	Weight (kg with base)
0-5, 0-10, 0-25, 0-50	107	2	33	8.5	33	M20 x 2.5	90	8	35	2	0.05	5kN=3.5	30	1.5	3.7
												10kN=4.5	60		
												25kN=6.5	150		
												50kN=7.2	300		
0-100, 0-200,	155	3	45	11	60	M36 x 2	130	12	45	2	0.10	100kN=6.5	845	3.9	9.1
0-250												200kN=7.8	1690		
												250kN=8.7	2000		
0-300, 0-500,	278	6	78	17	118	M64 x 6*	230	16	84	4	0.13	300kN=8.7	2030	25.5	65
0-1000												500kN=8.9	3390		
												1000kN=9.0	6780		

*If you require rod end bearings please request an M64 x 4 thread. Note that the maximum rated safe static load on this size rod end is 689kN.





Ordering Codes:

5kN 10kN	003 003	000	DSCC-5kN-003-000
	003	000	DSCC 10KN 002 000
251.01			D3CC-10KIN-003-000
25kN	003	000	DSCC-25kN-003-000
50kN	003	000	DSCC-50kN-003-000
100kN	003	000	DSCC-100kN-003-000
200kN	003	000	DSCC-200kN-003-000
250kN	003	000	DSCC-250kN-003-000
300kN	003	000	DSCC-300kN-003-000
500kN	003	000	DSCC-500kN-003-000
1000kN	003	000	DSCC-1000kN-003-000
	100kN 200kN 250kN 300kN 500kN 1000kN	100kN 003 200kN 003 250kN 003 300kN 003 500kN 003	No. No. 100kN 003 000 200kN 003 000 250kN 003 000 300kN 003 000 500kN 003 000 1000kN 003 000 1000kN 003 000

3 Mercury House Calleva Park Aldermaston Berkshire RG7 8PN

DSCC

Issue: 19 July 2018



Transducer Specialists...

+44 (0) 118 981 7339

info@appmeas.co.uk

https://appmeas.co.uk

Associated Products:



TR150 Handheld Indicator



T24 Wireless Telemetry Range

ľ



Intuitive4-L Panel-Mount Indicator



DSC-USB USB Signal Digitiser



ICA Miniature Strain Gauge Amplifier



SGA Signal Conditioner/Amplifier


Associated Case Studies:

<u>Creating 1000 Times More Power with</u> <u>Submersible Load Measuring Pins</u>



Measuring the strut force in Deep Green's underwater tidal energy kite assembly. The measuring device needed to withstand permanent underwater submersion. <u>Read</u> more...

<u>Shear Pin Load Cells and Draw Wire Sensors</u> Deliver Flawless Results in Sub-Zero Temperatures



Using customised DBEP shear pin load cells, the RICE team were able to successfully extract a 763m deep ice core from an ice cap on Roosevelt Island. <u>Read more...</u>

Mounting and Installation Accessories:

Helping You Get The Best Possible Performance From Your Load Cell.

Load Buttons and Rod End Bearings

Designed to align forces through the principle axis of the load cell thus reducing the effects of extraneous forces, hence offering improved performance from the cell.

Load buttons are used where compressive forces are applied. Rod End Bearings are used where tensile forces are being applied.



Transducer Specialists...

+44 (0) 118 981 7339

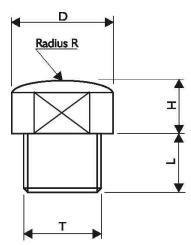
l

info@appmeas.co.uk

https://appmeas.co.uk

Dimensions in mm:

Load Buttons for Compression Use



THREAD T	M20 x 2.5	M36 x 2	M64 x 6
D	33	60	118
Н	14	25	50
L	26	40	65
R	200	200	400

Rod End Bearings for Tension Use

Maintenance-free rod ends are a complete units made up of a housing with both an integral shank (with an internal or external thread) and a maintenance-free spherical plain bearing, located within the housing.

Key Features:

- Supports radial loads in a tensile or compressive direction.
- Suitable for unilateral loads can support alternating loads and alternating loads in combination with bearing GE..UK-2RS, consult sales.
- Zinc plated for corrosion resistance.
- Are maintenance-free (in bearings with Elgoglide®, lubricant leads to a considerable reduction in bearing life)
- Fitted with radial spherical plain bearings
- Hard chromium/PTFE composite or hard chromium/Elgoglide[®] sliding contact surfaces.
- Enables compact adjacent construction thanks to its thin walled design of the eye housing.

MMC Series Male Thread Specification - DSCC up to 50kN

DSCC up to 50kN	MMC 20K
Housing	Manganese molybdenum steel. Phosphated all over.
Ball	1% carbon chromium steel Heat treated. Chromium plated on the spherical surface.
Liner	Reinforced PTFE.
Stainless Steel	All the units on this page are available in stainless steel. The last letter of the designation changes from C to R. All dimensions are unchanged.
Fits	There is no measurable clearance in these rod ends in the no load condition, and the tightness of the rod end is measured by the breakaway torque which is 0-0.56Nm in a no load condition.

Load Cell	Ordering	В	w	н	ο	D	F	A	м	x	Ball	Maximum	Weight in
	Code	Code bore H7	ball width	housing width	ball flat dia	head dia	centre length	thread length	thread size	angle deg	dia nom	static radial load in Newtons	kg each approx
			H7 +0 -0.1	-			+0.7 -0.3	+0.7 -0.3	Min				approx
DSCC- 5kN to 50kN	ММС 20К	20	25	18.0	24.3	50	78	46	M20x2.5	15.5	34.92	83 720	0.340



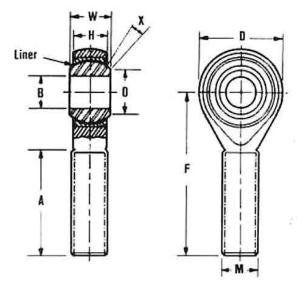
APPLIED MEASUREMENTS LTD. Transducer Specialists...

+44 (0) 118 981 7339

l

info@appmeas.co.uk

https://appmeas.co.uk

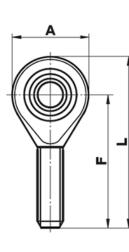


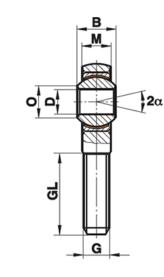
Rod End Series K - Maintenance Free - Series GAXSW - DSCC up to 250kN

For use at high tension loads up to 230kN. Consult sales for rod-end to suit DSCC-250kN.

Rod ends with male thread made from heat-treated steel, zinc plated with PTFE liner, maintenance free.

Materials:	
Housing	Heat-treated steel to 42CrMo4, Aisi 4140, forged.
Insert	Free-cutting steel to 9SMnPb28K, 12L13, with PTFE liner bonded to the inner surface.
Ball	Bearing steel to 100Cr6, Aisi 52100, hardened, ground, polished.





Load Cell	Order- ing Code	D	В	м	A	F	L	0	G	GL	Static Load C _o kN	Dynamic Load C kN	Limiting Speed rev/min *	Weight g
DSCC- 100kN to 200kN	GAX- SW35	35	43	28.00	80	125	165	37.7	M36x2	73	230.0	205.0	110	1600

For DSCC-250kN consult sales.



APPLIED MEASUREMENTS LTD. Transducer Specialists...

+44 (0) 118 981 7339

l

info@appmeas.co.uk

https://appmeas.co.uk

Rod End Series GAR..UK-2RS - DSCC up to 1000kN (689kN max load*)

*Consult sales for rod-ends to suit forces over 689kN.

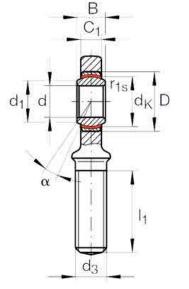
Maintenance-free ISO 12 240-4, dimension series E, type M Sliding contact surface: hard chromium/PTFE Sliding material: Elgoglide[®]

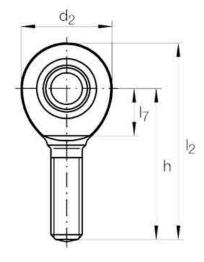


GAR..UK-2RS

(right hand thread)

- To ISO 12 240-4, dimension series E, type M
- Shank with external thread
- Suffix -2RS: lip seals on both sides, for operating temperatures from -30°C to +130°C





LOAD CELL	SHAFT DIAMETER	DESIGN	MASS	DIMENSIONS								
	d WITHO		WITH SEALS	≈ kg	d	D	В	d _κ	d ₁	d ₂	d₃	
DSCC-300kN to 1000kN	80	-	GAR 80 UK-2RS	12	80 _{-0.015}	120	55 _{-0.15}	105	89.4	180	M64 x 6	

LOAD CELL			Degrees				Chamfer Dimension	Basic Load	Ratings ²⁾	Radial Internal Clearance	Shaft Diameter
	h	C ₁	α	I ₁	I ₂	I ₇	r1s min.	dyn. Cr N	stat. C _{or} N		d
DSCC-300kN to 1000kN	270	47	6	140	360	100	1	1 125 000	689 000	0 - 0.072	80